



Stewarts Diversity Statistics 2023

Our goal is to be an inclusive firm, in which we all feel that we belong and where diversity is valued. We are committed to creating a truly meritocratic environment and will devote resources to ensure equality of opportunity throughout the firm.

*Data at 29 June 2023

Note

This data is based on diversity and inclusion responses provided by 90% of individuals via our Human Resources Information System, this data was then used to respond to the SRA Survey.

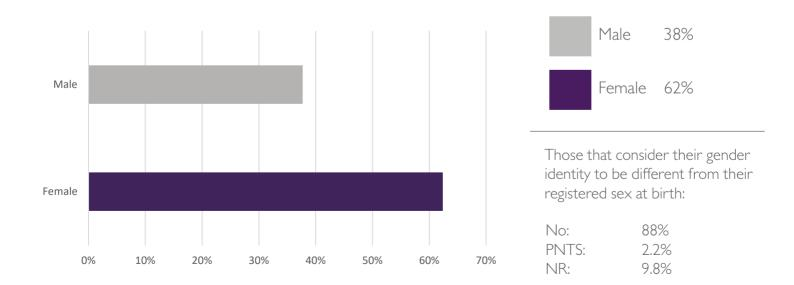
All questions are voluntary PNTS - Prefer not to say NR - No response



Age



Gender

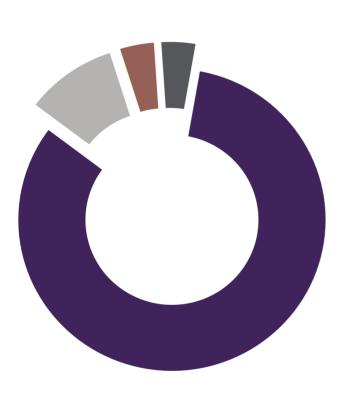


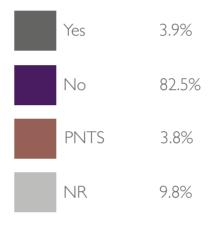


Disability

Those who consider they have a disability according to the definition in the Equality Act 2010:

You're disabled under the Equality Act 2010 if you have a physical or mental impairment that has a 'substantial' and 'long-term' negative effect on our ability to do normal daily activities. The Equality Act 2010 doesn't apply to Northern Ireland.





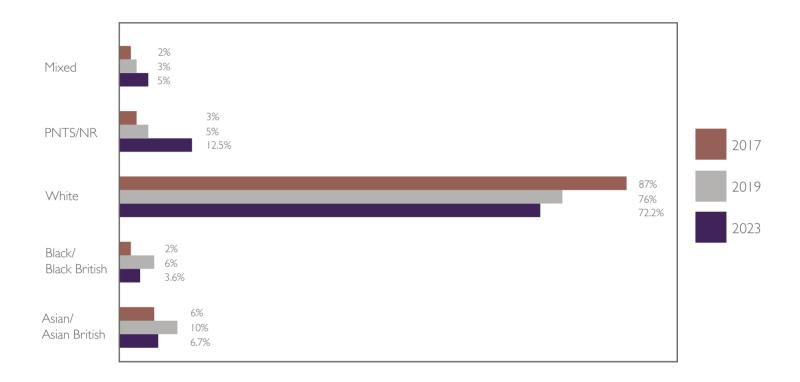
Those who consider their day to day activities are limited because of a health problem or disability which has lasted, or is expected to last, at least 12 months:


Yes, limited a lot: 0.2%
Yes, limited a little: 3.6%
No: 82.5%
PNTS: 3.8%
NR: 9.8%





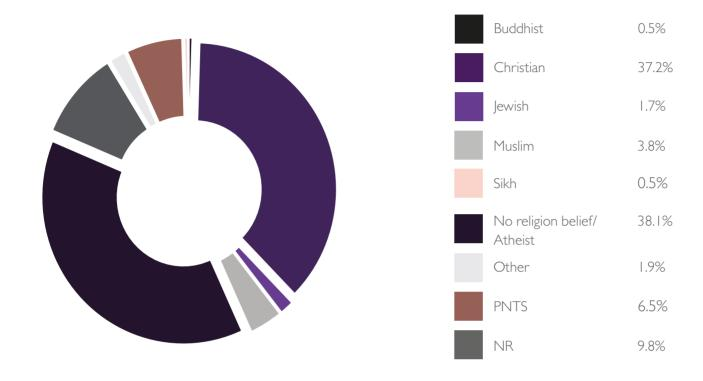
Ethnicity



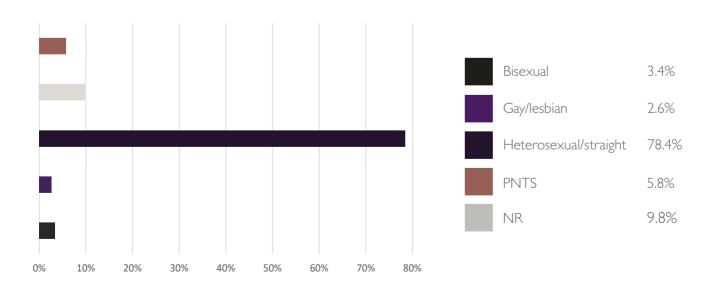




Religion



Sexual Orientation

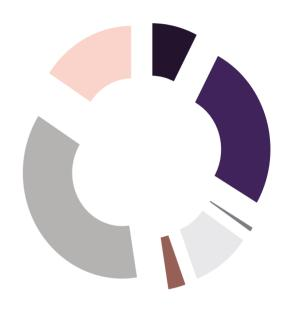


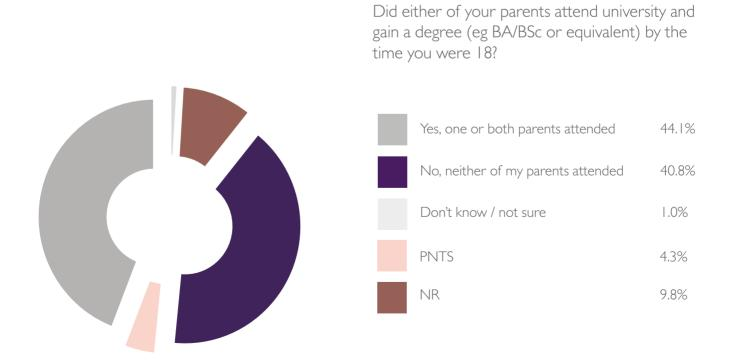


Education

What type of school was attended between the ages of 11-16:

Attended outside the UK	7.7%
Independent/fee-paying	25.9%
Independent/fee-paying received 90% more tuition	1.0%
State-run (non-selective)	36.7%
State run (selective academic, faith or other)	15.8%
PNTS	3.1%
NR	9.8%







Occupation

What was the occupation of your household when you were about 14:

Clerical & intermediate e.g. PA, call centre agent	3.6%
Long term unemployed	0.5%
Modern & traditional professional e.g. nurse/police	28.1%
Routine, manual and service e.g. machine operative	6.2%
Senior, middle or junior manager e.g. bank manager	25.4%
Small business owners - 25 people or less	10.1%
Technical & craft e.g. plumber, printer, mechanic	6.0%
Other e.g retired, I don't know	4.3%
PNTS	6.0%
NR	9.8%







Care

Those who are a primary carer for a child or children under the age of 18:

